


Alligator In The Pond

Variation on a theme for young musicians Lesson 24.



Ezra's lesson variation is sponsored by local businesses: Lovely Bump,

Dancel's Academy of Tae Kwon Do, Tony's Auto Repair, Hungarian Heritage Festival and the Musicians in the Making.

Otoonesam.org



<u>Student Printable Worksheet</u> (Part 1.)

Name: Ezra

Make your own music! Write your favorite notes above the lines! (Use Do, Re and Mi notes!)



Now, create your math problem and ask a friend!



Math related question/answer: I used 8 Do's, 6 Re's and 6 Mi's.

I'm going to play the first, third and the fourth notes. What is the

2nd missing note? (The 2nd missing note is Mi.) ©toonesam.org



<u>Student Printable Worksheet</u> (Part 1.)

Name:	•
INGINE.	,

Write the note names above the lines! (Use Do, Re and Mi notes!)



Now, solve Ezra's musical problem! Question\ Answer: How many notes were missing? _____ Ezra used 7 Do's, 6 Re's and 6 Mi's. What was the 2nd missing note?____, How did you find it out?



Hand Signs



"Mi





Note E (Mi) Ring Finger

Music Notes



"Re"

"Do"

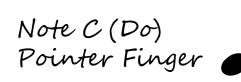


Note D (Re) Middle Finger





Ctoonesam.org






Alligator In The Pond Ezra's variation

Here is the song using music notation:





Ctoonesam.org



Keyboard Practice Pad

